2019 LABOUR FORCE SURVEY REPORT

BHUTAN

"About 33.6% (162,063 persons) of the working-age (15-64 yr)

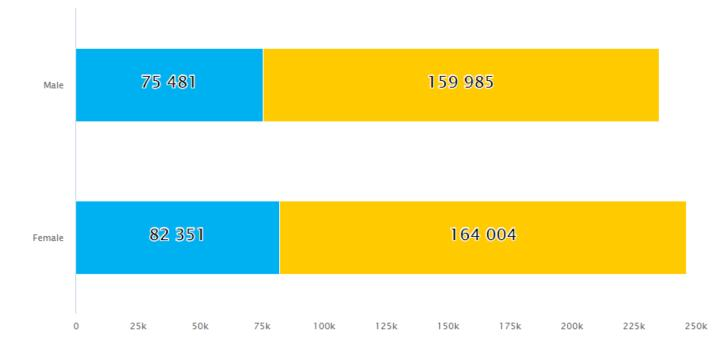
population are economically inactive; more than half (59.1%) are

females, while 40.9% are males. "

Working-Age Population

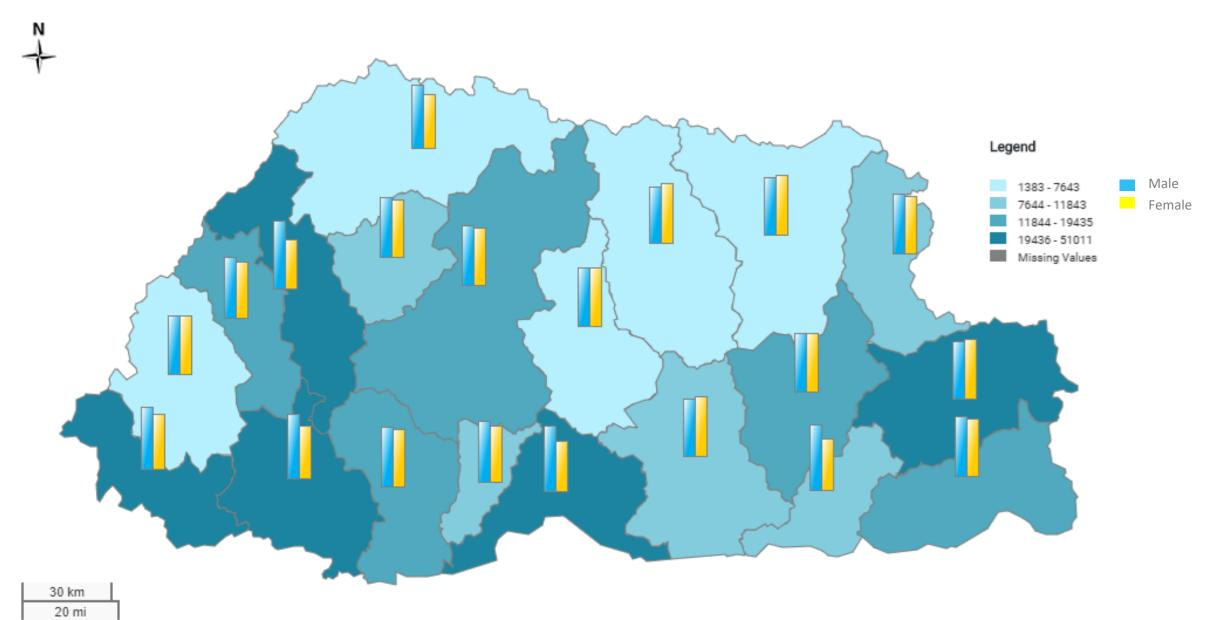
Sex	Urban		Rural		Total	
	Number	Percent	Number	Percent	Number	Percent
Male	75,481	47.8	159,985	49.4	235,466	48.9
Female	82,351	52.2	164,004	50.6	246,354	51.1
Both Sex	157,832	100	323,989	100	481,821	100

275k

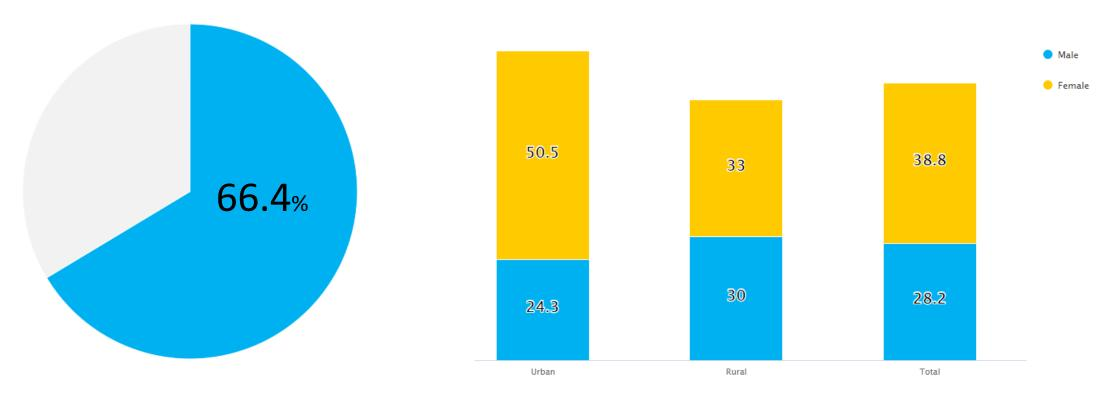


2/3rd of the population in Bhutan stays in rural areas, where number of females is slightly more among working age population (15-64 years)

Economically Active Population in Dzongkhags



Most of the population in Bhutan is of working-age group



Out of which, 1/3rd (33.6%) population are economically inactive.

Most of them are females